



Before we get started

- This session's presentation sections will be recorded
- Please keep your mics muted
- Click on the <u>Raise Hands</u> button if you would like to speak or ask a question



- We encourage participants to have their cameras on if possible
- You can also participate by sharing in the Zoom chat

3

		_	
Disclosure			
No conflicts of interest or fina	ancial ties to disclose		
		1	
Early Diagnosis of Cere Part 1: Fundame	ebral Palsy		
Presenters	Facilitators		
Dr. Ram Mishaal Developmental Pediatrician and Child Neurologist Senior Medical Director, Child Development and Rehabilitation	<u>Dr. Mia Franci</u> Developmental Pediatrician Sunny Hill Health Centre, BC Children's Hospital		
Sunny Hill Health Centre, BC Children's Hospital Clinical Assistant Professor Division of Developmental Pediatrics Department of Pediatrics	Dr. Trevor Kwok Developmental Pedistrician Sunny Hill Health Centre, BC Children's Hospital		
UBC Faculty of Medicine Cynthia Vallance Patient and Family Engagement Advisor Sunny Hill Health Centre, BC Children's Hospital	Keith O'Connor Occupational Therapist Sunny Hill Health Centre, BC Children's Hospital Clinical Assistant Professor		
Dr. Mo Cohen-Eilig Developmental Pediatrician, Medical Lead, Acute Rehabilitation Unit Sunny Hill Health Centre, BC Children's Hospital	Clinical Assistant Professor Department of Occupational Science & Occupational Therapy UBC Faculty of Medicine Nandy Fajardo		
Sunny Hill Health Centre, BC Children's Hospital Clinical Assistant Professor Division of Dielejopmental Pediatrics Department of Pediatrics UBC Faculty of Medicine	Nandr Fajardo Physiotherapist Sunny Hill Health Centre, BG Children's Hospital		
UBC Faculty of Medicine			
Learning Objectives			
Loanning Objectives			
1 2 3	4 5		
List the evidence and benefits of an early CP in children	Communicate a CP Utilize resources and		
benefits of an early diagnosis of CP benefits of an red flags for cassessments for CP diagnosis of CP	diagnosis with parents and caregivers supports for CP in children		

Learning Objectives					
List the evidence and benefits of an early diagnosis of CP	Identify the key clinical red flags for CP in children	Implement the necessary assessments for CP diagnosis	Communicate a CP diagnosis with parents and caregivers	Utilize resources and supports for CP in children	

Cerebral Palsy – Definition



"Cerebral palsy is a group of permanent disorders of the development of movement and posture, causing activity limitation, that are attributed to non-progressive disturbances that occurred in the developing fetal or infant brain."

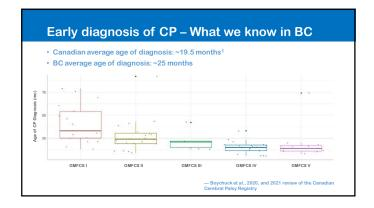
- Rosenbaum et al., 2007


Cerebral Palsy - Etiology


Brain injury at different stages:

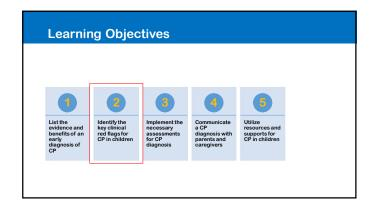
- Prenatal
- Perinatal
- Postnatal

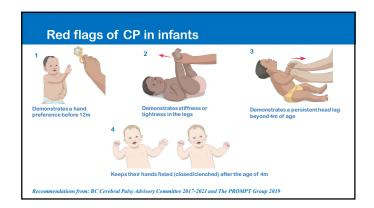
	1
Early diagnosis of CP – Why?	
Larry diagnosis of or - wily:	
100 000 90 000 (0.22) (0.23) (0.26) (0.21) (0.2.6) (0.25)	
**Number of newly diagnosed CP	
10.5 de in 2031 10.5 som	
20000 in 2011 to >94,000 in 2031	
0 2011 2016 2021 2026 2031 0.00 Provient cases (person years)	
— Amankwah et al., 2020	
Early diagnosis of CP – Why?	
Larry diagnosis of or - wily:	
For <u>children</u> :	
Inform the prognostic care planExpedites early intervention to maximize neuroplasticity	
 Prevents related complications For parents and caregivers: 	
 Reduces distress of uncertainty, improves mental health and facilitates future planning 	
For the <u>family as a unit</u> :	
 Fosters greater acceptance, coping, and adaptation to the new diagnosis 	
Early diagnosis of CP – What we know in BC	
Larry diagnosis of Of - What we know in BO	
What does a cerebral palsy diagnosis mean	
for you as a parent?	

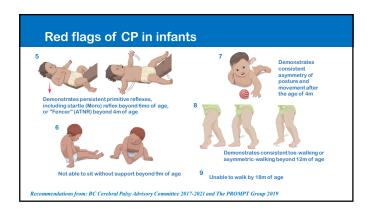
















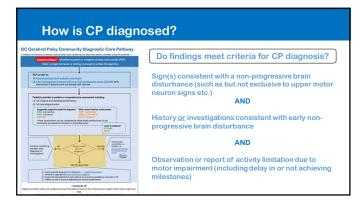
Medical risk factors of	СР
Prematurity - <32 weeks Very Low birth weight - <1500 g	Apgar <7 at age 5 minutes Postnatal meningitis
Cystic Periventricular Leukomalacia (PVL)	Genetic abnormality associated with CP
Intraventricular Hemorrhage (IVH) Grade III-IV	Placental abruption
Moderate to severe neonatal Encephalopathy (including, but not	Severe traumatic brain injury requiring hospitalization or rehab, or any history of
restricted to: HIE, infectious encephalopathy)	hospitalization due to encephalitis or bacterial meningitis, before the age of two
neonatal meningitis	years
Congenital CNS defects	History of stroke
Recommendations from: BC Cerebral Palsy Advisory Committee 2	017-2021
Integrate a CP-specific	approach
Don't forget about cerebra	al palsy during child
developmental consultation	ons!
Learning Objectives	
	4
List the evidence and benefits of an early List the evidence and benefits of an early List the evidence and benefits of an early List the evidence have been depicted by the evidence have been depicted by the evidence has been depicted by the evidence has been depicted by the evidence has been depicted by the evidence and benefits of an early and the evidence and benefits of an early are also benefits of the evidence and benefits of an early are also benefits of the evidence and benefits of the evidence a	Communicate a CP Utilize resources and
benefits of an early CP in children diagnosis of CP	diagnosis with supports for parents and CP in children caregivers
CP	










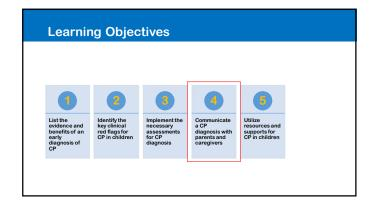


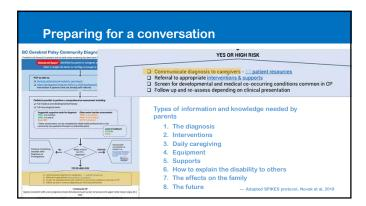
How is CP diagno	osed?	
	Do findings meet criteria for CP diagnosis?	
✓ A group of permanent disorders of the development of movement and posture	Sign(s) consistent with a non-progressive brain disturbance (such as but not exclusive to upper motor neuron signs etc.) AND	
✓ attributed to non-progressive disturbances that occurred in the developing fetal or infant	History <u>or</u> investigations consistent with early non- progressive brain disturbance	
brain	AND	
✓ causes activity limitation	Observation or report of activity limitation due to motor impairment (including delay in or not achieving milestones)	



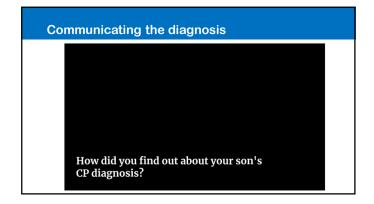


Please select a breakout room based on your discipline and have the case study ready. If you need a copy let us know in the chat!

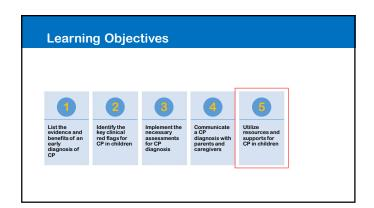


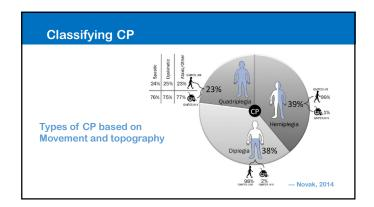


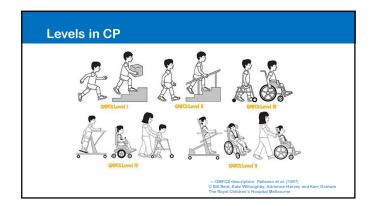















Referrals to early intervention and supports I DIP/CDC (specify OT/PT/SLP/Rec Therapy) BC Hip Surveillance Program At Home Program Disability Tax Credit if appropriate Parking pass	Post-diagnosis k	pest practice
IDP/CDC (specify OT/PT/SLP/Rec Therapy) BC Hip Surveillance Program At Home Program Disability Tax Credit if appropriate Parking pass	And Andready and control and control control processing data dates date before control complete participal Control and English standard by parent or complete process; can proceed (PCP)	Referrals to early intervention and supports
O Commontant Regional to conjugate	The control of the co	Therapy) BC Hip Surveillance Program At Home Program Disability Tax Credit if appropriate

Questions and discussion



Type your question in the chat or click the 'raise hand' button to speak

Further Learning and Resources

Sunny Hill Neuromotor Physician to Physician consult



- Virtual consults available with developmental pediatricians
- 15-20 min appointments available
 Download booking form online Sunny Hill Website



Further Learning and Resources

Hammersmith Infant Neurological Exam

https://hollandbloorview.ca/our-services/programsservices/neuromotor-services/hammersmith-infant-neurologicalexamination-hine



Request an account and find all the resources mentioned in one hub https://pathwaysbc.ca/login

UBC CPD

https://ubccpd.ca/cp-resources

Your role as a community provider



Community providers have a pivotal role in the diagnosis of CP.

Find and get to know PT/OTs allies in your communities!

Acknowledgements

Many thanks to our project team



Dr. Ram Mishaal Developmental Pediatrician Sunny Hill Health Centre BC Children's Hospital

Vivian Wong, Research Coordinator, Sunny Hill Health Centre, MSc. Candidate Olivia Scoten, UBC MD Undergraduate Program Student Keith O'Connor, Occupational Therapist, Sunny Hill Health Centre Nanay Fajardo, Physiotherapist, Sunny Hill Health Centre Cynthia Vallance, Patient and Family Engagement Advisor Carol Lai, Project Manager, Sunny Hill Health Centre

15

References

- 1. Rosenbaum P, Paneth N, Leviton A, Goldstein M, Bax M, Damiano D, et al. A report: the definition and classification of cerebral palsy April 2006. Dev Med Child Neurol Suppl. 2007 Feb;109:8-14.
 2. Novak I, Morgan C, Adde L, Blackman J, Boyd RN, Brunstrom-Hernandez J, et al. Early, Accurate Diagnosis and Early Intervention in Cerebral Palsy: Advances in Diagnosis and Treatment. JAMA Pediatr. 2017 Sep 1;171(9):897.
 3. Boychuck Z, Andersen J, Fehlings D, Kirton A, Oskoul M, Shevell M, et al. Current Referral Practices for Diagnosis and Intervention for Children with Cerebral Palsy: A National Environmental Scan. The Journal of Pediatrics. 2020 Jan;215:173-180.et.
 4. Amankwah N, Oskoul M, Garner R, Bancej C, Manuel DC, Wall R, et al. Cerebral palsy in Canada, 2011-2031: results of a microsimulation modelling study of epidemiological and cost impacts. Health Promot Chronic Dis Prev Can. 2020 Feb;40(2):25-37.
 5. Novak I, Morgan C, McNamara L, te Velde A. Best practice guidelines for communicating to parents the diagnosis of disability. Early Human Development. 2019 Dec;139:104841.
 6. Novak I. Evidence-Based Diagnosis, Health Care, and Rehabilitation for Children With Cerebral Palsy. J Child Neurol. 2014 Aug;29(8):1141-56.

Thank for att	you ending	\\
	Join us for <u>Part 2: Diagnosis and Beyond!</u> Thursday, March 7, 2024 5:30-7:00pm	
	Register here https://ubccpd.ca/	